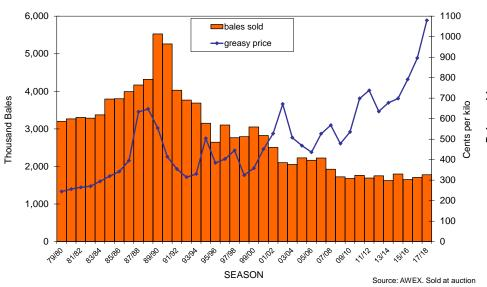
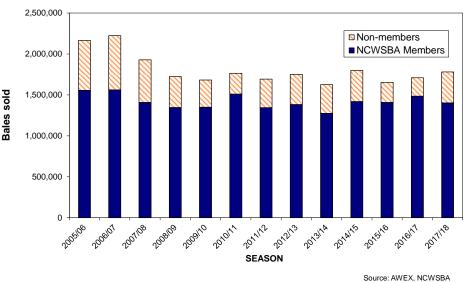
NATIONAL COUNCIL OF WOOL SELLING BROKERS OF AUSTRALIA

2017/18 SEASON

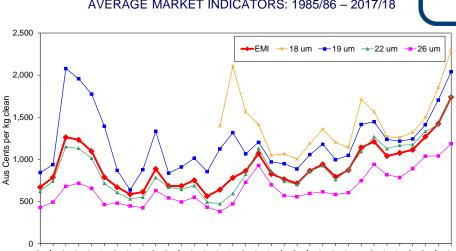




SHARE OF AUCTION SALES BY NCWSBA MEMBERS

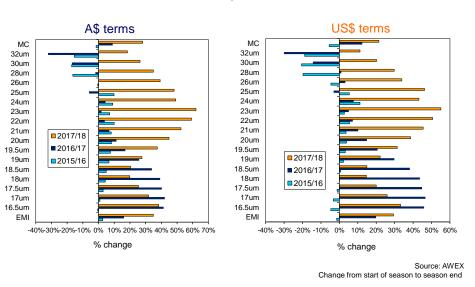


AVERAGE MARKET INDICATORS: 1985/86 - 2017/18

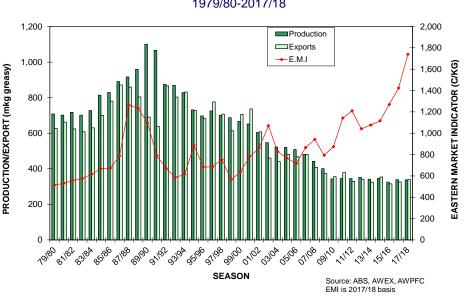


Source: AWEX Note: EMI on 2017/18 basis

AUSTRALIAN WOOL PRICES (% change over the season)

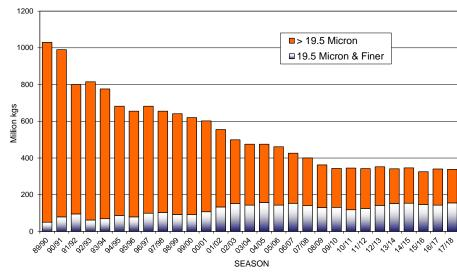


PRODUCTION, EXPORTS, EASTERN MARKET INDICATOR 1979/80-2017/18



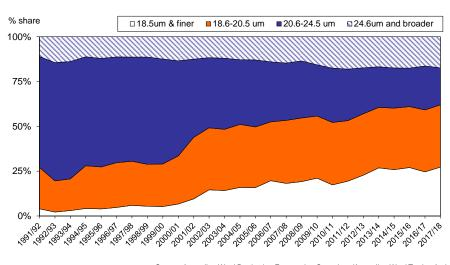
AUSTRALIAN PRODUCTION OF WOOL 1989/90 - 2017/18

SEASON

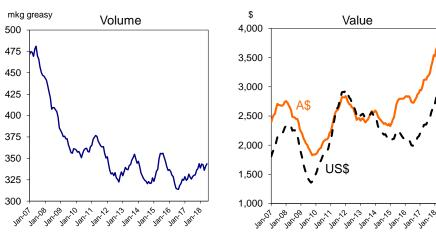


Source: Australian Wool Production Forecasting Com

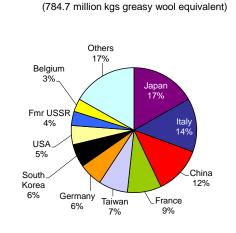
AUSTRALIAN WOOL PRODUCTION BY MICRON RANGE SHARES



AUSTRALIAN WOOL EXPORTS (12 MONTH MOVING AGGREGATE TO JUNE 2018)

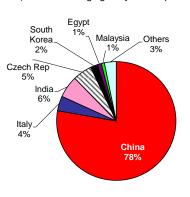


MAJOR AUSTRALIAN WOOL EXPORT DESTINATIONS



1991/92

2017/18 (343.6 million kgs greasy wool equivalent)



Source: Australian Wool Production Forecasting Committee/Australian Wool Testing Authority